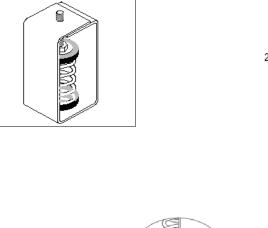
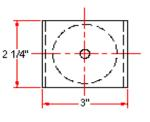
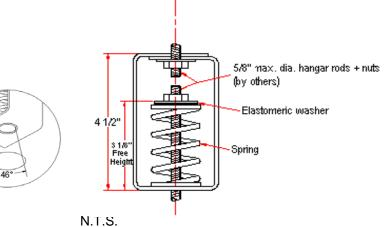
VIBRATION MANAGEMENT CORPORATION

5930 THOMAS ROAD, HOUSTON, TEXAS 77041, U.S.A

INTERNET ADDRESS: www.vimco.biz







ISOLATOR	RATED	SOLID	
MODEL	LOAD LOAD		
	(lbs)	(lbs)	
HSA-121	40	60	
HSA-122	66	100	
HSA-123	110	165	
HSA-124	173	260	
HSA-125	246	370	
HSA-126	300	450	
HSA-127	560	840	

FEATURES

* Spring elements color-coded for easy field verification

* Load distribution steel washer

NOTES

- 1. Springs have 50% additional travel to solid beyond rated load.
- 2. Isolators should be selected in the range of -30% to +25% of rated load.
- 3. Consult spring chart for isolator performance data.
- 4. Nuts, washers & rods by others.

				-
Notes / Remarks :	Project :	Title:	HSA	Drawing no.
	Client :		Spring Hanger	S-2100.01
	Consultant :		(1" deflection)	
	Representative :			Rev. 2